

Strakal Orsel / Eurorack Module

The Strakal Orsel Module is a **Tube Distortion** but it can do much more. With proper settings it can act as a crude VCA and a noise generator.

Features:

- 12HP / anodized aluminium panel / Red painted
- Jacks: Input, Output, CV Input
- Knobs: Feedback (Boukl Retroaktin), the big one, Volume (Gounid), between the 2 stages of tube amplification) and Gain (Ampled) set the level of distortion.
- Switches: **Triodenn**, switch the first tube in pentode or triode mode, **Feedback** (Boukl Retroaktiñ) (enable the use of the feedback knob)
- Hand-wired, Boutique quality, Made in Plougastel-Daoulas.
- Stupid Breton name



Power consumption:

The module needs a dedicated 5V bus from your case (tested with Eowave source d'Energie, Frap Tools Silta, DotRed audios Power base)

+12v:5 mA -12v:5 mA +5v:350 mA

The "Tub Modul" is powered via a built in voltage multiplier up to 35V from the 12V bus. The heaters of the tubes are powered via the 5v bus



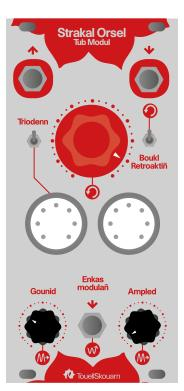
Always switch off your case before installing or uninstalling the module

Tube equivalents:

The **Regular** module is sold with 2 x Russians NOS **6j1P**,

the **Special** one is sold with 2 x USA **5654** tubes (low noise premium-grade substitute for 6AK5) You can also use a **6AK5** or **EF95**.

Tube Distortion

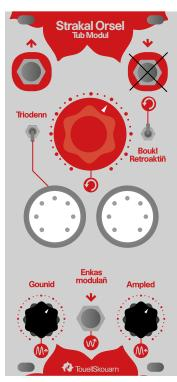


Plug your signal into the input and output some distortion.

Triodenn, Gounid, Ampled and Feedbacks to taste. You may control some of the feedback via cv by inputing some modulation into

Enkas Modulañ and lowering the Ampled Knob (between 0 and 1 or 2)

Oscillator



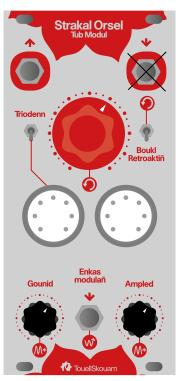
Plug only the output.

Feedback switch up.

Gounid and Ampled to taste. You may control some of the pitch of the Oscillatior via cv by inputing some modulation into Enkas Modulañ.

(Sorry no 1v/Oct)

Noise Generator

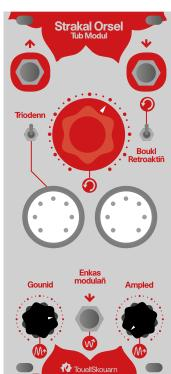


Plug only the output.

Triodenn and feedback switches down. Gounid and Ampled to taste. ou may control some of the noise via cv by inputing some modulation into Enkas

Modulañ

Crude VCA



Plug your signal.

Feedback switch
down. Gounid to
taste and you may
control some of
the volume via cv
by inputing some
modulation into
Enkas Modulañ
and lowering the
Ampled Knob
(between 0 and
1 or 2)